

PROGRAMMABLE DUAL TRIP ALARM BDTA7838

- 11-pin box for DIN-rail mounting
- Bright 3-digit 10 mm LED display
- Universal linear input
- Up to 2 alarm relays available with pulsed output
- Auxiliary output for powering external transmitters
- Fully programmable parameters



BDTA7838 is a programmable process trip alarm for DIN-rail mounting. Equipped with a bright 3-digit LED display, this model is especially suitable for measuring and controlling various technological values from -199 to 999 with resolution of up to 1000 points. The device can have up to 2 programmable relays providing on/off control/alarm with or without pulse mode. BDTA7838 accepts various linear input voltage or current signals from 2- and 3-wire transmitters that can be powered internally via the auxiliary power supply output. The display-to-input correspondence, decimal point position, measurement offset value as well as many other parameters are fully programmable. Thanks to its excellent price-to-performance ratio, BDTA7838 is an exceptionally widely applicable device.

SPECIFICATIONS GENERAL

Construction : Plug-in to standard 11-pole

relay socket

Wiring : Screw terminals on base socket

Housing material : Plastic

Isolation : Input to output to supply
Set point : -199 to 999 programmable

INPUT

Current : 0 (4) -20mA (-199 to 999 programmable) **Voltage** : 0 (5) - 10V (-199 to 999 programmable)

OUTPUT

Relay : 5A/250V w/ NO/NC or NO contact

NO for the second relay
SSR : 12...30 VDC, 15 mA
Control algorithm : ON/OFF, Pulse mode

Alarm parameters : Programmable

Auxiliary output : 12...30 VDC, 30 mA, for transmitter power

supply

INSTALLATION

Supply : 230, 115, 24VAC ±10% 48-62Hz

24VDC ±10%

Operating temp : -10 to +65°C (-4 to +140°F)
Operating humidity : 80% RH max (non-condensing)
Mounting : In 11-pin socket or on DIN rail

Protection : IP44

Size : W35 x H78 x D91mm with socket

Weight : 180g



PERFORMANCE (% of span)

Measurement error : $<\pm0.3\%$

Temperature drift
Digital display
LED
Stephonard
Dielectric strength
Solation

: ±0.02% from span for 1°C
: 3 digit LED, higtht10mm
: 2 LED for relay status
: 3 lockable membrane keys
: 4000VAC @ 1 minute
: Input to output to supply

1500VDC/AC

 ϵ

Observed authority requirements: CE-marking

Electromagnetic compatibility: Complies with EN 50081-1,

EN 50082-2, EN 61010-1

ORDERING INFORMATION

Specify code numbers and variables

BDTA7838

SUPPLYOUTPUTX SpecifyX NoneA 230VACC RelayB 115VACJ Extern SSR

Q 12-24VAC/DC R 24VAC

BASI Instrument AB

P.O. Box 53

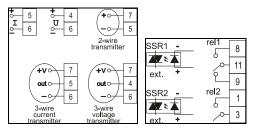
Tel: +46 40-880 09 SE-275 06 VOLLSJÖ....SWEDEN Fax: +46 40-92 98 77 E-mail: info@basi.se

No. **DS 38:8-E** Issue: **6** 22/04/09

PROGRAMMABLE DUAL TRIP ALARM BDTA7838



CONNECTION



Mounting

BDTA7838 can be easily mounted on every 35 mm rail conforming to EN50022 by the means of a standard UNDECAL socket base.

Input signal wiring

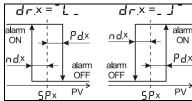
Connect the input with regard to its type (see 'Specifications') through the respective socket-base terminals.

Output wiring

Connect the outputs with regard to their types (see 'Specifications') via the respective terminals.

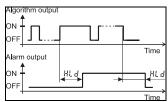
Power supply wiring

Connect the right power supply voltage for your device (see 'Specifications') via terminals 2 and 10.



ON/OFF control algorithm

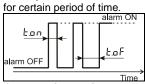
The static characteristic of an alarm relay controlled by an ON/OFF algorithm is shown on the left drawing.



Output hold

For eliminating undesirable switches of the alarm output K1, additional parameter (Hold) is assigned to hold

the output reaction



Output pulse mode

When the alarm output K1

is forced to ON by the control algorithm, it can either

stay ON or pulse

depending on Time On and Time Off parameter values. Setting any of these parameters to '0' disables the Pulse mode.

BASI Instrument AB

Tel: +46 40-880 09 P.O. Box 53 SE-275 06 VOLLSJÖ....SWEDEN Fax: +46 40-92 98 77 E-mail: info@basi.se

No. **DS 38:8-E** Issue: **6** 22/04/09

PROGRAMMABLE DUAL TRIP ALARM BDTA7838